

GENERAL

High quality single bowl sink is formed of #18 gauge copper or type 304 (18-8) nickel bearing stainless steel material. Specialty Collection copper sinks are made from genuine solid, uncoated material and will naturally tarnish. Universal mount sinks can be installed as a drop-in or undermount. Both types of clips are included.

- SCF16FBCH copper with hammered mirror finish SCF16FBCM copper with mirror finish
- SCF16FBCS copper with satin finish
- SCF16FBSH stainless steel with hammered mirror finish
- SCF16FBSM stainless steel with mirror finish
- SCF16FBSR stainless steel with a rugged satin finish

DESIGN FEATURES

Bowl Depth: 7".

Underside: Sound deadening pads on sides.

Fastening Method: For drop-in application, utilize clips and attach to threaded stud (see illustration "A" below). For undermount application, utilize undermount clips (see illustration "B" below) – fasteners are not supplied.

OTHER

Drain Opening: 3-1/2".

Copper sink models furnished complete with matching drain and basket strainer.

OPTIONAL ACCESSORIES

Rinsing Basket: LKRBG16.

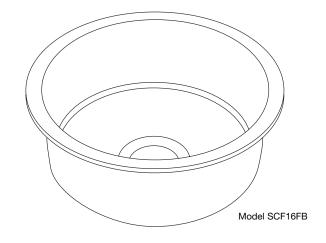


ILLUSTRATION A

Installation Profile for Drop-in Application

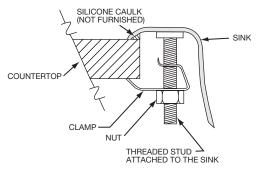
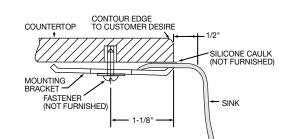


ILLUSTRATION B

Installation Profile for Undermount Application The template provided with each sink provides the only type of undermount installation recommended by Elkay.



SEE OTHER SIDE FOR PRODUCT DIMENSIONS.

ALL DIMENSIONS IN INCHES, TO CONVERT TO MILLIMETERS MULTIPLY BY 25.4. This specification describes an Elkay product with design, quality and functional benefits to the user. When making a comparison of other producers' offerings, be certain these features are not

overlooked

In keeping with our policy of continuing product improvement, Elkay reserves the right to change product specifications without notice.

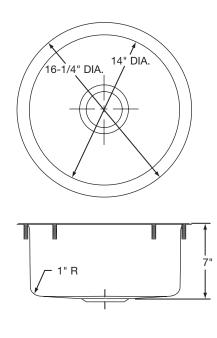
2222 Camden Court Oak Brook, IL 60523

Elkay Specialty Collection[™] Universal Mount Sinks Model SCF16FB Series



SINK DIMENSIONS (INCHES)

Model Number	0.D.	I.D.	D	Cutout in Countertop	Minimum Cabinet Size
SCF16FBCH	161⁄4	14	7	See Template for undermount application. For drop-in application use sink upside down as template and cut 5/16" INSIDE sink outline.	21
SCF16FBCM	161⁄4	14	7		21
SCF16FBCS	161⁄4	14	7		21
SCF16FBSH	161⁄4	14	7		21
SCF16FBSM	161⁄4	14	7		21
SCF16FBSR	161⁄4	14	7		21



Model SCF16FB